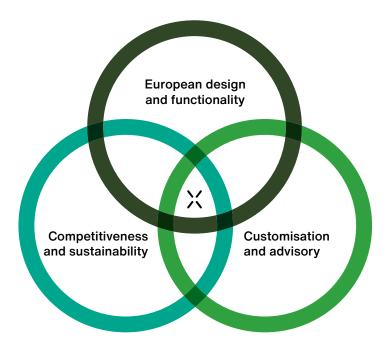


Index

2	Our values
4	Competitive manufacturing
5	Lighting Consulting
7	Sustainable solutions. Innovative technology
8	Customise and go beyond the standards
21	General Lighting
22	General Lighting solutions for all retail spaces
63	Accent Lighting
67	Accent lighting solutions for all retail spaces
92	Selection of luminaires
96	LUXIONA worldwide





Our values

Personalised solutions and European design

Created in Barcelona, Spain, and developed in Poland, our products combine European design with high quality and efficiency. At the very Centre of our work is our passion for lighting and functional design. The highest performance aligned with aesthetics and simplicity of installment and maintenance makes it a perfect solution for any space.

Thanks to a variety of customisable options it is possible to adjust our products to the needs of a specific project, including all kinds of spaces in retail facilities, and offices, as well as architectural, public, outdoor, medical, and industrial spaces.



Basilica della Sagrada Família, Barcelona. Spain (Design Antonio Gaudí)

Designed in Barcelona

From the moment we started our company in Barcelona in 1929, the value of design has been part of Luxiona's soul. Since the invention of the first electrified rail system inspired by the trolleybuses on the streets of Barcelona, the source of inspiration for our products is based on this city that exudes design, art, and avant-garde. We have an international presence with offices in Spain, France, Italy, Germany,

and Poland, but it is here in Barcelona where the research and product development team is located to keep the initial spirit alive in each of our luminaires, always with the highest level of sustainable technologies. The results are lighting solutions that offer a comfortable visual experience, positively influencing people's wellbeing and at the same time respecting the environment.





DESIGN PLUS



Luxiona Main Factory, Jacentow. Poland

Competitive manufacturing

By combining design in Barcelona with production in Europe, Luxiona provides customers with competitive, flexible, and timely solutions.

A certified production plant for clean and medical luminaires, and a logistics centre located in Poland allows us to be independent and offer fast turnaround times, as well as better communication and advice. Our infrastructure and technical equipment are constantly updated to offer continuous improvement of production. With our on-site

certified clean room, we are one of the few manufacturers in Europe in full control of the production process, while maintaining the necessary standards to certify our luminaires for installations requiring a high degree of cleanliness atmosphere, including ISO 14644-1 certification for clean rooms. As a result, our product range covers different sectors: architectural, office, industrial, sports, retail, clean rooms, medical and hospital facilities, as well as the pharmaceutical, chemical, food, and electronics industries.

Lighting Consulting

Our team of 50+ experts is always available in each country of our presence and will accompany you in developing your lighting projects. We provide personalised advice, specific for retail lighting, based on experience and know-how gathered throughout the years. Thanks to the complete follow-up of the project's needs until its implementation we offer you a global and integral vision at every stage. Our certified Dialux trainer, with always up-to-date knowledge is available for you to help you with your project and to train your design team. A personal approach to every project is at the centre of our work and leads to a partnership that results in top-quality projects.



Customer and project requirements

Stage 1: Plan with proposed distribution of luminaires. Detailed plans with sections, cuts, ceiling typology, and furniture. Functions, branding, ambience, experience, sensations, levels, and creation of environments. BIM methodology.



Lighting consulting, conceptualisation and project development Analysis and review of plans and needs

Stage 2: Initial sketch of the lighting study.
Plans with proposed location of luminaires.
Lighting study and calculation (3D modelling).
Carrying out lighting calculations to adjust and validate the proposal and the lighting levels, sensations, consumption control, and efficiency.
Development of special projects and products.



Presentation and delivery of the project

Stage 3: Lighting levels represented in false colours.
Luminaire location plan (PDF and CAD).
Technical data sheets of the applied products.
Control and Smart Lighting services: Creation of groups and scenes, location of sensors, sketches and electrical diagrams, configuration, etc.



Technical support and customer service

Stage 4: Lighting simulation result of the final project. Follow-up of work and supervision of the installation and configurations. Incident management.

Maintenance and repairs.

Programming and commissioning of regulation and control systems.



Sustainable solutions

Sustainability is at the very core of responsible businesses. By working together we strive to develop projects that have a positive impact on the environment and promote sustainable lighting so important for modern facilities in the retail facilities, where efficiency and energy-saving are one of the most crucial factors. We are able to achieve this by using intelligent switching control systems and by providing users with efficient, and sustainable solutions.

One of them are LED sources used in Luxiona luminaires, characterised by a long lifespan of 100,000 h and the LxBy parameter at the L80B10 level. This means that after 100,000 hours of use, the LED sources will retain 80% of their initial luminous flux, and only 10% of the LEDs will have less than 80% of their initial luminous flux. This means that we can enjoy their quality longer.

Innovative technology

Innovations and functionality have always been and will remain an important factors in the development of new lighting solutions, services, and the application of new technologies. The know-how accumulated after almost half a century of experience and the combination of design and engineering allows us to stay one step ahead.

Together with our R+D+i department, in constant search for new lighting solutions, we are able to use the latest generation of materials and production processes. Our experience allows us to shape the lighting of the future and expand our innovative product portfolio.





Certification programmes for green buildings









Customise and go beyond the standards

We leave nothing to chance. By listening, understanding, and combining our knowledge and experience we make the most of available possibilities. By anticipating even the most demanding needs of investors, architects, and designers, we are able to create perfect lighting conditions for every space and task performed in the retail sector.

The wide range of customisable solutions has a number of applications specifically developed by our experts to meet all the needs of customers, staff, investors, or the management of retail facilities.



Light

Colour temperature

The colour temperature used in Luxiona luminaires highlights the product to be displayed and enhances the natural colours of the product, using from warm 2700K to cool 3000K or 4000K.

Colour rendering

Excellent reproduction of natural colours in the most natural way, thanks to our advanced LED sources, possible with high CRI values.

Lumen

The amount of visual light emitted is crucial in shops as it allows to distinguish between walk-through areas and areas where you want to draw attention to the products on display so that the shadows are natural.

Diffuser

Thanks to our extensive diffuser solutions, you can emphasise the shape and quality of your products with the right combination of direct and diffused light.

Optic

Our luminaires can be equipped with closed optics to draw attention to displays or mannequins or open and diffuse optics for general orientation lighting.

Emission

Optimising light output to achieve best performance comfort and wellness. Direct, indirect and Up&Down.



Gear

Control

On/off, dim light on request.

Endurance

Adapt lifespan to project needs even in hard conditions.

Emergency

Safety by lighting even when there is no electrical supply.

Sensors

Interaction in realtime between lighting and application environment.



Body

Size

Dimension adjusted to specific project.

Material


Sheet steel, stainless steel Protection: IP, IK.

Finishing

The finishes of Luxiona luminaires are adapted as much as necessary to the projects of commercial areas, especially using the colours that best accompany the interior design and the corporate colours of the brand, even being able to mark the brand logo on the luminaire to reinforce the corporate message.

Installation

Surface, recessed, suspendedit is also possible to adapt the design of the luminaires to various types of suspended ceilings used on the market, including ceilings with different module sizes.






Tunable White

More and more scientific studies confirm the effects of light on the predisposition to buy. The intensity of light and its spectrum also play a very important role in physical and mental emotions. To ensure the right light intensity and colour temperature of artificial light, and also to align it with natural light at a given time

of day, Tunable White is a perfect solution. This technology is available for our retail solutions preventing the lighting colours from appearing natural in addition to the natural contribution, especially on cloudy days to reconstruct an exciting bright indoor ambience.





Luxcan R Luxcan C

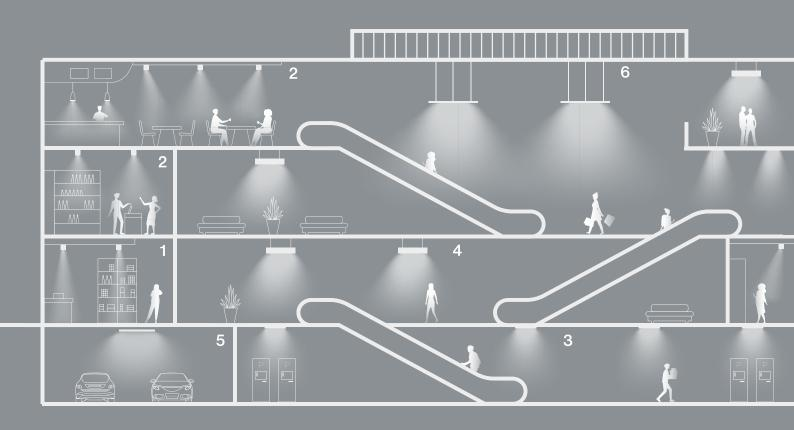


Exceeding lighting standards

Adjust the luminaire's luminous flux to achieve the ideal light intensity and uniformity. Select the luminaire with the appropriate light distribution to easily meet the required lighting standards.

Using highly directed light with a narrow beam width and positioning it close to the products to be highlighted helps to showcase small objects by precisely presenting shapes, colours, and textures in the most natural way. Evoking sensations, highlighting the properties of the products, makes them more appealing, conveys naturalness,

and in the case of food, accentuates its freshness and predisposes visitors to buy it. The different lighting patterns help to orient visitors with a hierarchical highlighting of the different spaces and the areas that require greater visual attention, especially by separating passages and product display areas.

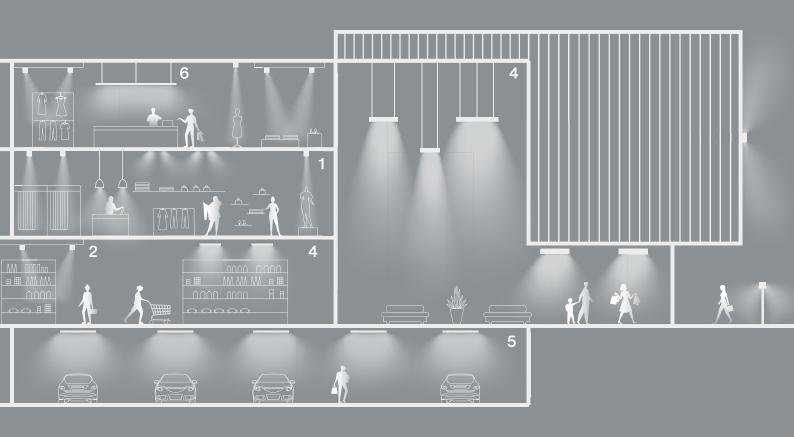





Solutions tailored to any space

The full availability of product families with customisable optical systems enables a wide variety of light distribution and helps to comply with lighting standards and investor requirements. We are aware that in some projects standard solutions will not be enough that's why we are open to create new personalised solutions. Our experience helps us do it regardless of how challenging

the project may seem. Luxiona luminaires offer contains a variety of customisable options that are perfect for lighting any space in modern retail spaces. Choosing aesthetic and functional lighting was never that simple and creative. No matter if it is about showcases, cash points, or dressing rooms, there are endless possibilities to create and personalise.







Colour rendering index (CRI)

In shops and retail outlets, attention to the CRI parameter is more than a necessity. For example, in fashion shops, in addition to a good overall CRI parameter, a LED source that reproduces white colours particularly faithfully is essential, as the appearance in and out of the shop between various clothing items is very different when sunlight comes into play. The use of LED sources that additionally emit violet tones allows the brightness of the whites to be different, making it possible to differentiate between them:

Pearl White Crisp White Premium White Vivid White



At the other extreme, in supermarket applications the diversity of colours of meat, fish, fruit and vegetable products makes it more necessary than ever to use the right luminaire to emphasise the original colour of the product:

In gondole aisles we will use luminaires with a high and homogeneous CRI value to faithfully reproduce the diversity of colours of all the products on display.



LED sources with added phosphor to saturate the yellows: bakeries (R10)



Specific LED sources for red meat and marbled meats (R9)



LED sources with excellent CRI in the blue and white bands, (R12 and R13); brightness enhancers for fish





A variety of options

It is possible to personalise the light pattern by choosing between the different new Luxcan diffusers and optical systems. Optics systems based on lenses - guarantee many different light distributions.

Luxcan Lens G

The main characteristic is that beam rays cross in front of the lens. This allows to introduce the lens in a small diameter hole without losing light, becoming a real dark light. With this lens, a very defined spot has a very good cutoff, without residual light for emphasizing objects.



Luxcan Lens T

This lens has a very good mixing, and it's very useful for TW apllications and RGB. The beam is very uniform, without double spots.



Luxcan Lens D

Special treatment inside to avoid reflection, so it has a low glare.



Luxcan Lens M

A reflector with a small lens in the middle is for those applications where the lens shouldn't be the protagonist and a traditional reflector is preferred for maintaining the lens beam performance. The beam is homogeneous, without double shade as in the case of normal reflectors.





Customised gear

Smart lighting opens up a new range of possibilities. It enhances comfort and introduces flexibility enabling significant energy savings. By tuning the tone and brightness of light at different times of day it's easier to keep everyone focused and alert, especially during long hours while carrying out different tasks such as displaying the goods on the shelves, managing the products supplies, and assisting the customers. Other times it allows to dim or turn off the lighting in the parts of the building with less traffic. The luminaires can be also equipped with an emergency module that provides the luminaire with the possibility of emergency operation.

Casambi

Casambi is a smart lighting system, that allows a mobile device to communicate directly with a luminaire and luminaires to communicate with each other. It uses a low-power radio communication technology that's built into every modern smartphone, laptop, and tablet. Which makes them ideal tools for controlling lighting, colour, or setting up scenes. It helps bring flexibility and personalisation to designs. By using sensors built into fittings it's also possible to respond to different circumstances and share the data in the cloud.

DALI

DALI is a protocol that enables efficient communication. It works between individual luminaires or groups of luminaires and a control system. It integrates and communicates with other system components such as motion detectors and light sensors, allowing for quick and easy reconfiguration. By use of intelligent LED lighting control, it's possible to save costs associated with lighting, by reducing light intensity in certain working areas which are not currently used or have sufficient daylight.









CLO ready

Flexibility

Using track lines to further position Luxiona luminaires in shops is the best way to provide extremely high levels of flexibility in a highly change demanding environments such as retail and display areas for fashion, home furnishings, jewellery, and accessories.

This flexibility is important in two ways:

Changes in the layout of the sales display, which require the lighting to follow. In this case it is only necessary to move the luminaires along the rails, adjusting them in the most convenient way to the new display points, without the need to redo the electrical installation in most cases.

Changes in the type of product to be

Changes in the type of product to be displayed, which require luminaires

with different parameters or with different optics, where replacing the lighting is reduced to a "plug & play", removing some luminaires and replacing them with new ones in the same place, without the need for extra wiring.

It is also an advantage, in modular ceilings, to be able to change the general lighting, showing new passageways or new corridors, simply by changing some parts of our Mosaic series for those that are needed now.



LUXIONA Body



Colours speak louder than words

With a variety of colours available in our offer designers gain real freedom in bringing to life their perfect projects.

The possibility of painting some of our luminaires according to the RAL palette is another step toward limitless creativity. While the white luminaire can be easily integrated with the ceiling or walls, sometimes it's necessary to create a visual diversity between them. The vivid colour of a luminaire can become an eye-catching highlight or an integral part of any space.

Customisable dimentions

The products from our offer can be personalised in terms of length, width, or diameter, giving you limitless possibilities and allowing you to match the product perfectly to the space.

Customisable Brand image

Putting the Brand on top of everything is a must to construct a seductive image, that convinces customers and new visitors to get their new purchasing experience. Big brands dress their employees in standard uniforms or put the logo on cashiers to reinforce the shopping experience. Luxiona luminaires follow this trend by the possibility of customizing luminaires with logos, icons, or special colours.

Your Brand

Artshape Line





Light that sells

Light plays an important role in designing the store.

It is not enough just to have a brand that has the capacity to create a shopping experience. In a world driven by sensations and an excess of media impact, shops increasingly need to be places where the brand not only displays its power but also spaces where differentiating experiences are generated. Experiences are in line with the image that the brand wants to transmit. All the elements that form part of the interior design are part

of this experiential atmosphere, in which lighting plays a crucial role, since vision - together with the sense of hearing - is one of the most effective levers to use when you want to develop different scenarios in the same space, so that visitors feel identified with the values that make the brand unique. Not only with hearing or smell, but above all with vision.





General Lighting

Luxiona luminaires help to guide people through spaces and direct them to what they are looking for.

Luminaires with a marked architectural character, connect the values that the brand transmits with what the buyer already knows.

Personalised lighting, identifies the establishment with a brand and values that transmit security at the time of the purchase decision.

Accent Lighting

To highlight the products on display, our luminaires - together with the entire interior design - excite potential buyers by helping them to discover shapes, textures, and colours and predispose them to the shopping experience.







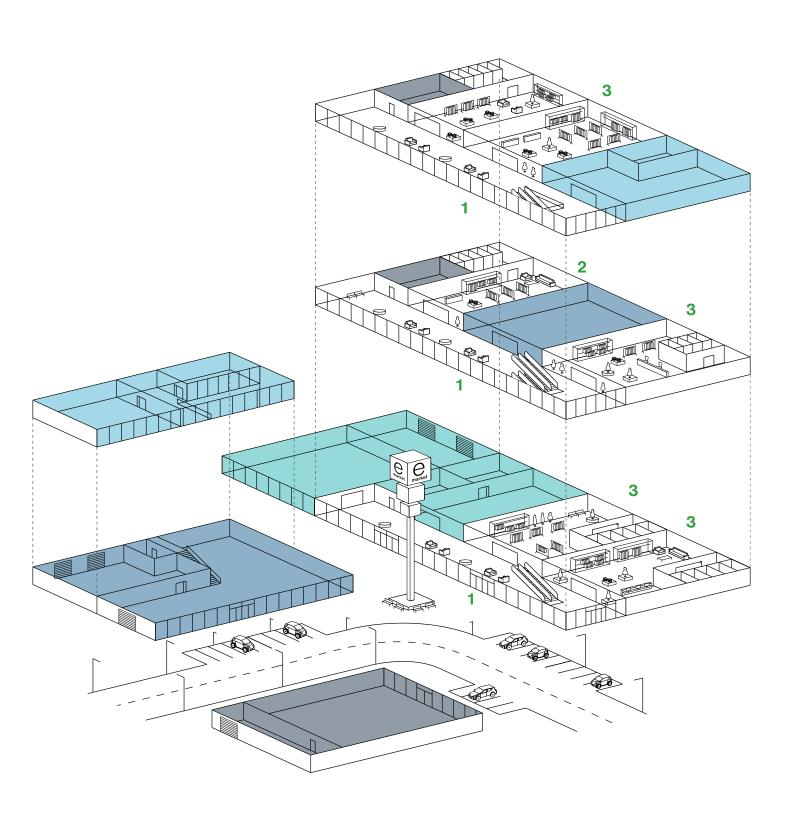
General lighting

Luxiona luminaires help to guide people through spaces and direct them to what they are looking for.

Through general lighting we can identify the different areas of a shop, with a special focus on the aisles and passageways that mark the flow of visitors in the shops and provide spatial orientation to potential buyers. As these are spaces that in many cases visitors are just getting to know for the first time, it is very important that the general lighting uniformly provides visual information about the depth of the shop, the location of ceilings, and changes in floor level.

High CRI values help to achieve this. It should not be forgotten that this is the area where shop workers spend most of their time and therefore the technical quality of the LED lighting sources must be exquisite, avoiding the emission of infrared or ultraviolet and other bands of the spectrum that are not visible and in some cases harmful to the human body when certain exposure limits are exceeded.

General Lighting for all retail spaces



1 **Passages**



X-Line Pro



X-Line Slim

Artshape Six



Artshape Sq



Artshape Round



X-Line Slight









Artshape X

Artshape Line

Beryl New O

Beryl Surface K

Beryl Surface O

Beryl New K

Pipe

Boutiques 2













Beryl New O

Beryl New K



Beryl







Lumbo



Surface K

Beryl Surface O

Angle

Versatile

3 **Fashion stores:**

Sales floor





X-Line Pro







Luxcan R



Lumbo

















Beryl New O Beryl New K

Angle

Beryl Surface K

Beryl Surface O



Artshape Six













Fitting rooms



Beryl Surface K

Beryl Surface O



Beryl New K

Three

Focus



Downled





Pipe

Cash desk



X-Line Pro



Surface K

Surface O

Bervl



Beryl New K





Focus





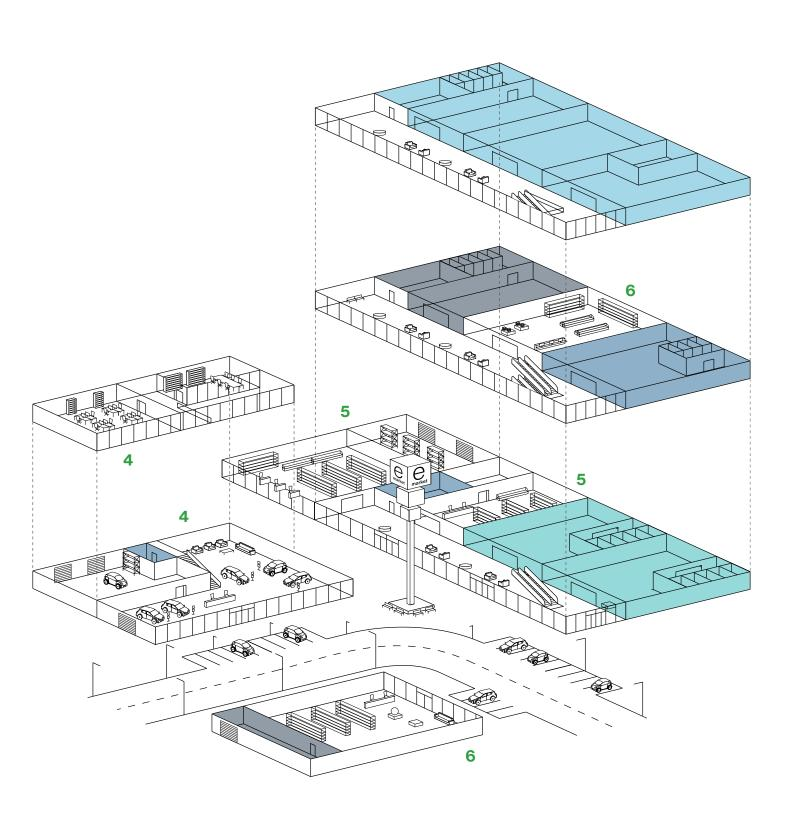








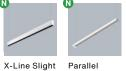
General Lighting for all retail spaces - continuation



4 Car dealers











T-Tris Line



Line





Pharmacies





X-Line Slight



X-Line Pro

























Beryl New O

Beryl Surface K

Beryl Surface O

Beryl New K

Angle

Pipe

T-Tris Line





X-Line Slim

Universal Line

Versatile









Universal

Large area stores & **Supermarkets**



X-Line Pro

X-Line Slight

Parallel

X-Line Slim

T-Tris L



Passages

Boutiques

Fashion stores

Car dealers

Pharmacies

Large area stores & Supermarkets



X-Line Pro

A new, versatile product from the X-Line family, with a maximally simplified structure, without mounting plates or LED plates, distinguished by aluminium louvers with efficient LED sources.



X-Line Slight

New luminaire with a classic and elegant line. An aluminium profile with a minimised width up to 34mm wide, and a diffuser recessed into the body and aesthetically flushed with the equipment.



X-Line Slim

Minimalism, effectiveness, and versatility are perfectly balanced. Modern linear luminaire with maximum control of luminance. It adjusts to architectural space and gives freedom for design by creating unique long lines of light.











Artshape Sq

A timeless design that provides creative lighting with the use of a square shape. With the possibility of painting according to RAL palette, it takes on diverse tasks in various spaces.





Artshape X

Monotony left behind. A modernistic luminaire tackles the traditional geometry of vertical and horizontal surfaces and produces refreshing lighting effects.

Artshape Three

Best way to evade boredom. Luminaire combines modern design and functionality with creating a variety of unconventional accents. Available in Full and Edge versions.






Artshape Six

Unconventional shape combined with modernistic character. This architectural luminaire from Artshape family perfectly fits in modern and creative spaces giving them an additional boost.

Artshape Round

Architectural luminaire in round design that allows flexible use, enhances the feeling of a bigger space, and gives it a modern and welcoming feeling. Available in Full and Edge versions.





Artshape Line

A straightforward way to beautify architectural projects. A luminaire with a geometrical design that allows creating of comfortable atmospheres offering harmony, symmetry, and connection among spaces.

LUXIONA



Pipe

Passages - continuation

Boutiques

Fashion stores

Car dealers

Pharmacies

Large area stores & Supermarkets





Beryl New O

Small, yet powerful. Luminaire perfectly aligned with a space's aesthetics, distinguished by high efficiency, and minimum usage. Excellent heat dissipation and large luminous flux for its size.



Beryl New K

A perfect union between minimalism, elegance, and simple shape. The luminaire has the ability to adjust the optics in two planes (in the vertical axis by 359° and to the left and right by 15°).



Beryl Surface K

Downlight surface-mounted luminaire unrivaled in combining quality and energy efficiency. It has the ability to adjust the optics (in the vertical axis by 359° and to the left and right by 15°).



Beryl Surface O

Efficient lighting to light up spaces with hardly noticeable effect on the environment and our comfort. Small visibility gives room for great visual ease for its users.



Pipe

Stylish downlight luminaire equipped with the newest generation LED sources and remote electronic equipment. Perfect for creating both ambient lighting as well as accenting the distinguished spaces.







Passages

Boutiques

Fashion stores

Car dealers

Pharmacies

Large area stores & Supermarkets



Luxcan Pro* N



A new product for different applications. Various optics, based on lenses, provide a wide range of possibilities, from the narrow beam, indirect, to the wide beam. Available with the possibility of ordering a non-standard version.



Luxcan R

A cylindrical projector that seamlessly fits in any room. It combines advanced LED sources with a variety of optics perfect as an accent lighting in spaces that need a nice touch.



Luxcan C

Most advanced LED light sources and a variety of optics. Perfect as an accent lighting in places requiring distinction. Power supply placed in the adapter allows for a smaller size of the luminaire.



Lumbo

Balance and harmony. Spherical reflector designed for avoiding visual disproportion. Combines Premium White LED sources with high colour rendering index. 'Total Orientation System' allows it to rotate through 355° or tilt by 90°.



Passages

Boutiques - continuation

Fashion stores

Car dealers

Pharmacies

Large area stores & Supermarkets





Beryl New O

Small, yet powerful. Luminaire perfectly aligned with a space's aesthetics, distinguished by high efficiency, and minimum usage. Excellent heat dissipation and large luminous flux for its size.



Beryl Surface O

Efficient lighting to light up spaces with hardly noticeable effect on the environment and our comfort. Small visibility gives room for great visual ease for its users.



Versatile

Small size customisable downlights that come in different lighting sources and combinable structures that adjust to each environment. Creates minimalist general lighting systems.



Beryl New K

A perfect union between minimalism, elegance, and simple shape. The luminaire has the ability to adjust the optics in two planes (in the vertical axis by 359° and to the left and right by 15°).





Angle

Flexibility in carrying out all the tasks. Modern system luminaire with tilting optical orientation at any point of a semi-sphere. Made with high pureness aluminium reflector and steel strings.





Beryl Surface K

Downlight surface-mounted luminaire unrivaled in combining quality and energy efficiency. It has the ability to adjust the optics (in the vertical axis by 359° and to the left and right by 15°).



CRI

Pipe

Stylish downlight luminaire equipped with the newest generation LED sources and remote electronic equipment. Perfect for creating both ambient lighting as well as accenting the distinguished spaces.





Mykita Store, Barcelona. Spain





Passages Boutiques

Fashion stores: Sales floor

Car dealers

Pharmacies



Luxcan Pro* N



A new product for different applications. Various optics, based on lenses, provide a wide range of possibilities, from the narrow beam, indirect, to the wide beam. Available with the possibility of ordering a non-standard version.



Luxcan R

A cylindrical projector that seamlessly fits in any room. It combines advanced LED sources with a variety of optics perfect as an accent lighting in spaces that need a nice touch.



Luxcan C

Most advanced LED light sources and a variety of optics. Perfect as an accent lighting in places requiring distinction. Power supply placed in the adapter allows for a smaller size of the luminaire.



Lumbo

Balance and harmony. Spherical reflector designed for avoiding visual disproportion. Combines Premium White LED sources with high colour rendering index. 'Total Orientation System' allows it to rotate through 355° or tilt by 90°.



Beryl New O

Passages

Boutiques

Fashion stores: Sales floor - continuation

Car dealers

Pharmacies

Fashion stores: Sales floor





Beryl New O

Small, yet powerful. Luminaire perfectly aligned with a space's aesthetics, distinguished by high efficiency, and minimum usage. Excellent heat dissipation and large luminous flux for its size.



Beryl New K

A perfect union between minimalism, elegance, and simple shape. The luminaire has the ability to adjust the optics in two planes (in the vertical axis by 359° and to the left and right by 15°).



IK	SDCM	IP	
04	2	20	
\Box			

Beryl Surface K

Downlight surface-mounted luminaire unrivaled in combining quality and energy efficiency. It has the ability to adjust the optics (in the vertical axis by 359° and to the left and right by 15°).





Beryl Surface O

Efficient lighting to light up spaces with hardly noticeable effect on the environment and our comfort. Small visibility gives room for great visual ease for its users.



IK	SDCM	IP20	
04	3	IP40	
IK	SDCM	IP20	
04	3	IP40	

Angle

Flexibility in carrying out all the tasks. Modern system luminaire with tilting optical orientation at any point of a semi-sphere. Made with high pureness aluminium reflector and steel strings.





Pipe

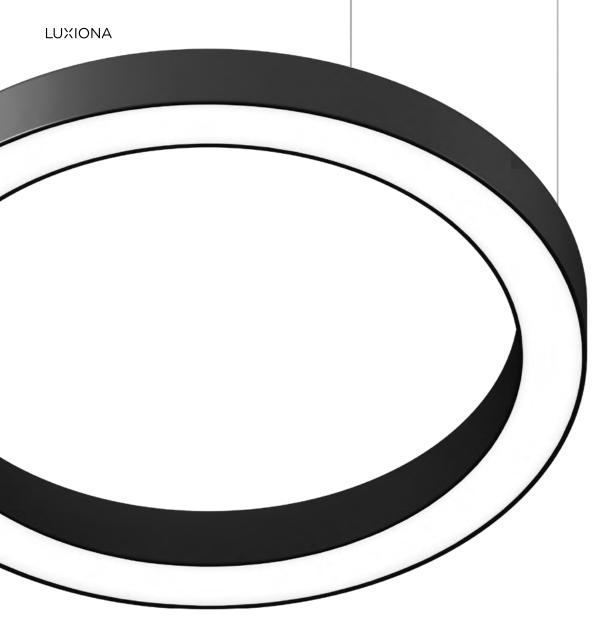
Stylish downlight luminaire equipped with the newest generation LED sources and remote electronic equipment. Perfect for creating both ambient lighting as well as accenting the distinguished spaces.





Versatile

Small size customisable downlights that come in different lighting sources and combinable structures that adjust to each environment. Creates minimalist general lighting systems.



Artshape Round

Passages

Boutiques

Fashion stores: Sales floor - continuation

Car dealers

Pharmacies



SDCM



X-Line Pro



A new, versatile product from the X-Line family, with a maximally simplified structure, without mounting plates or LED plates, distinguished by aluminium louvers with efficient LED sources.

X-Line Slight



New luminaire with a classic and elegant line. An aluminium profile with a minimised width up to 34mm wide, and a diffuser recessed into the body and aesthetically flushed with the equipment.

Universal Line

Universal solution for performing versatile tasks thanks to highly efficient LED and different optical systems. Luminaire installed on a ceiling or suspended. Available with fast modular connection systems.









IK 04	SDCM 3	IP 40	

T-Tris Box

Adjustable, versatile, and energyefficient lighting is perfect for displaying the products and drawing clients' attention. The system with a flexible, fast, and easy installation based on the standard three-phase track rail allowing lighting of specific areas while making products stand out.

Artshape Sq

A timeless design that provides creative lighting with the use of a square shape. With the possibility of painting according to RAL palette, it takes on diverse tasks in various spaces.

Artshape Three

Best way to evade boredom. Luminaire combines modern design and functionality with creating a variety of unconventional accents. Available in Full and Edge versions.















Artshape Round

Architectural luminaire in round design that allows flexible use, enhances the feeling of a bigger space, and gives it a modern and welcoming feeling. Available in Full and Edge versions.

Artshape X

Monotony left behind. A modernistic luminaire tackles the traditional geometry of vertical and horizontal surfaces and produces refreshing lighting effects.

Artshape Six

Unconventional shape combined with modernistic character. This architectural luminaire from Artshape family perfectly fits in modern and creative spaces giving them an additional boost.



Focus

Passages

Boutiques

Fashion stores: Fitting rooms, Cash desk

Car dealers

Pharmacies





Beryl Surface K

Downlight surface-mounted luminaire unrivaled in combining quality and energy efficiency. It has the ability to adjust the optics (in the vertical axis by 359° and to the left and right by 15°).



Beryl Surface O

Efficient lighting to light up spaces with hardly noticeable effect on the environment and our comfort. Small visibility gives room for great visual ease for its users.





Beryl New K

A perfect union between minimalism, elegance, and simple shape. The luminaire has the ability to adjust the optics in two planes (in the vertical axis by 359° and to the left and right by 15°).



Focus

Optical system les-reflector perfect for stores, where integration, power saving, and durability are important. Focus is designed for professional projects that aim to set the difference in terms of space arrangement.






Downled


Efficient downlight providing aesthetic and flexible lighting with a universal joint rotation system of 30°in two directions. High quality aluminium reflectors and latest generation LED CoB make it perfect choice for various retail spaces.





Pipe

Stylish downlight luminaire equipped with the newest generation LED sources and remote electronic equipment. Perfect for creating both ambient lighting as well as accenting the distinguished spaces.



Passages

Boutiques

Fashion stores: Cash desk

Car dealers

Pharmacies



X-Line Pro

LED sources.

A new, versatile product from the X-Line family, with a maximally simplified structure, without mounting plates or LED plates, distinguished

by aluminium louvers with efficient



X-Line Slight

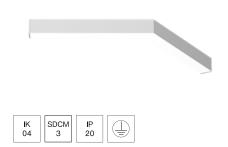


New luminaire with a classic and elegant line. An aluminium profile with a minimised width up to 34mm wide, and a diffuser recessed into the body and aesthetically flushed with the equipment.



X-Line Slim

Minimalism, effectiveness, and versatility are perfectly balanced. Modern linear luminaire with maximum control of luminance. It adjusts to architectural space and gives freedom for design by creating unique long lines of light.



Snake

Versatile lighting with a surprising twist. Luminaire combines comfortable lighting with creative appearance.



Angle

Flexibility in carrying out all the tasks. Modern system luminaire with tilting optical orientation at any point of a semi-sphere. Made with high pureness aluminium reflector and steel strings.



Showroom Loreak mendian. Spain (Islada Lighting / Estudio Zirikian / Phographer Iñaki Caperochipi)







Passages Boutiques Fashion stores


Car dealers

Pharmacies




X-Line Pro

A new, versatile product from the X-Line family, with a maximally simplified structure, without mounting plates or LED plates, distinguished by aluminium louvers with efficient LED sources.



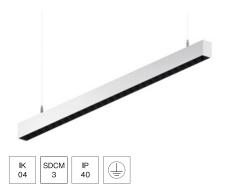
X-Line Slight

New luminaire with a classic and elegant line. An aluminium profile with a minimised width up to 34mm wide, and a diffuser recessed into the body and aesthetically flushed with the equipment.



Parallel N

An efficient modular system excellent for functional lighting of supermarkets and commercial spaces. A luminaire intended for installation in straight lines, made of aluminium, painted in white.



X-Line Slim

Minimalism, effectiveness, and versatility are perfectly balanced. Modern linear luminaire with maximum control of luminance. It adjusts to architectural space and gives freedom for design by creating unique long lines of light.



T-Tris Line

Adjustable, versatile, and energyefficient lighting is perfect for displaying the products and drawing clients' attention. The system with a flexible, fast, and easy installation based on the standard three-phase track rail allowing lighting of specific areas while making products stand out.



Universal Line

Universal solution for performing versatile tasks thanks to highly efficient LED and different optical systems. Luminaire installed on a ceiling or suspended. Available with fast modular connection systems.





Europanel

Inconspicuous yet effective. Luminaire with highly efficient LED sources for a wide range of applications. A perfect tool for designers that easily blends with its architectural surroundings.



Beryl New K

A perfect union between minimalism, elegance, and simple shape. The luminaire has the ability to adjust the optics in two planes (in the vertical axis by 359° and to the left and right by 15°).





Hyundai, Cracow. Poland



LUXIONA



Beryl Surface O

Passages
Boutiques
Fashion stores
Car dealers

Pharmacies



Luxcan Pro* N

A new product for different applications. Various optics, based on lenses, provide a wide range of possibilities, from the narrow beam, indirect, to the wide beam. Available with the possibility of ordering a non-standard version.



Lumbo

Balance and harmony. Spherical reflector designed for avoiding visual disproportion. Combines Premium White LED sources with high colour rendering index. 'Total Orientation System' allows it to rotate through 355° or tilt by 90°.



Beryl Surface K

Downlight surface-mounted luminaire unrivaled in combining quality and energy efficiency. It has the ability to adjust the optics (in the vertical axis by 359° and to the left and right by 15°).



Luxcan C

Most advanced LED light sources and a variety of optics. Perfect as an accent lighting in places requiring distinction. Power supply placed in the adapter allows for a smaller size of the luminaire.



Beryl New O

Small, yet powerful. Luminaire perfectly aligned with a space's aesthetics, distinguished by high efficiency, and minimum usage. Excellent heat dissipation and large luminous flux for its size.



Beryl Surface O

Efficient lighting to light up spaces with hardly noticeable effect on the environment and our comfort. Small visibility gives room for great visual ease for its users.



Luxcan R

A cylindrical projector that seamlessly fits in any room. It combines advanced LED sources with a variety of optics perfect as an accent lighting in spaces that need a nice touch.



Beryl New K

A perfect union between minimalism, elegance, and simple shape. The luminaire has the ability to adjust the optics in two planes (in the vertical axis by 359° and to the left and right by 15°).



Pipe

Stylish downlight luminaire equipped with the newest generation LED sources and remote electronic equipment. Perfect for creating both ambient lighting as well as accenting the distinguished spaces.



Passages Boutiques Fashion stores Car dealers

Pharmacies - continuation



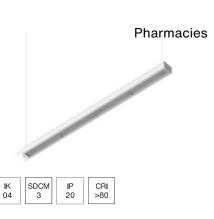
X-Line Pro

A new, versatile product from the X-Line family, with a maximally simplified structure, without mounting plates or LED plates, distinguished by aluminium louvers with efficient LED sources.



X-Line Slight

New luminaire with a classic and elegant line. An aluminium profile with a minimised width up to 34mm wide, and a diffuser recessed into the body and aesthetically flushed with the equipment.



Parallel N

An efficient modular system excellent for functional lighting of supermarkets and commercial spaces. A luminaire intended for installation in straight lines, made of aluminium, painted in white.



X-Line Slim

Minimalism, effectiveness, and versatility are perfectly balanced. Modern linear luminaire with maximum control of luminance. It adjusts to architectural space and gives freedom for design by creating unique long lines of light.



T-Tris Line

Adjustable, versatile, and energy-efficient lighting is perfect for displaying the products and drawing clients' attention. The system with a flexible, fast, and easy installation based on the standard three-phase track rail allowing lighting of specific areas while making products stand out.



Universal Line

Universal solution for performing versatile tasks thanks to highly efficient LED and different optical systems. Luminaire installed on a ceiling or suspended. Available with fast modular connection systems.



Angle

Flexibility in carrying out all the tasks. Modern system luminaire with tilting optical orientation at any point of a semi-sphere. Made with high pureness aluminium reflector and steel strings.



Versatile

Small size customisable downlights that come in different lighting sources and combinable structures that adjust to each environment. Creates minimalist general lighting systems.




LUXIONA



Colldeforn, Mataró. Spain







Passages
Boutiques
Fashion stores
Car dealers
Pharmacies



X-Line Pro

A new, versatile product from the X-Line family, with a maximally simplified structure, without mounting plates or LED plates, distinguished by aluminium louvers with efficient LED sources.



X-Line Slight



New luminaire with a classic and elegant line. An aluminium profile with a minimised width up to 34mm wide, and a diffuser recessed into the body and aesthetically flushed with the equipment.



Parallel



An efficient modular system excellent for functional lighting of supermarkets and commercial spaces. A luminaire intended for installation in straight lines, made of aluminium, painted in white.



X-Line Slim

Minimalism, effectiveness, and versatility are perfectly balanced. Modern linear luminaire with maximum control of luminance. It adjusts to architectural space and gives freedom for design by creating unique long lines of light.



Universal Line

Universal solution for performing versatile tasks thanks to highly efficient LED and different optical systems. Luminaire installed on a ceiling or suspended. Available with fast modular connection systems.

T-Tris L

Adjustable, versatile, and energy efficient lighting is perfect for displaying the products and drawing clients' attention. The system with a flexible, fast, and easy installation based on the standard three-phase track rail allowing lighting of specific areas while making products stand out.







Expert. Italy





Media Markt Majadahonda Tech Villa, Spain. (Work by Cheil Spain for Samsung Iberia)







Accent lighting

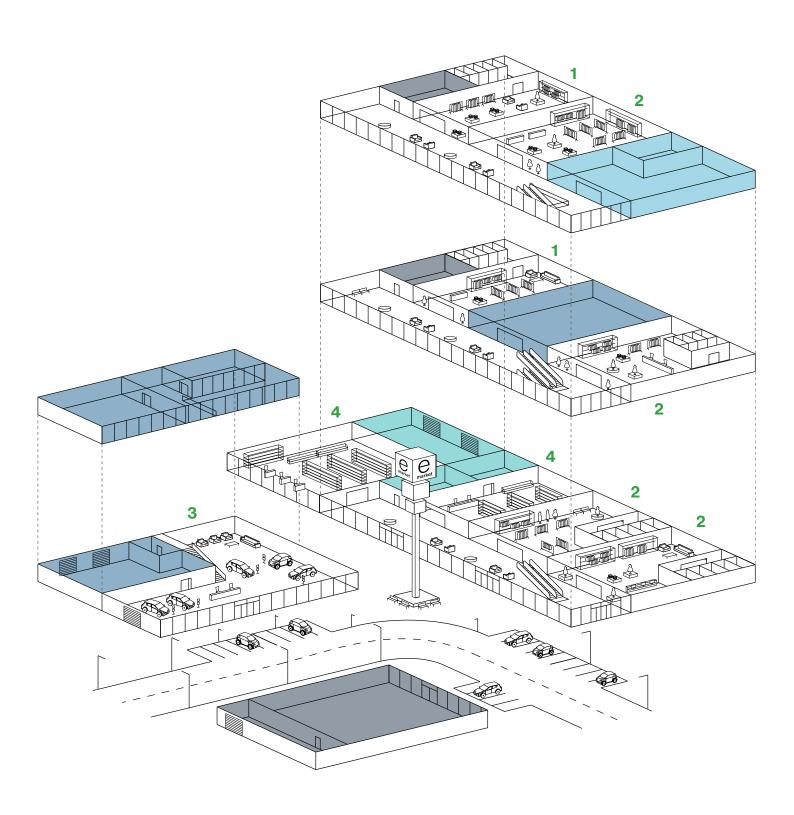
In order to highlight the products on display, our luminaires together with the entire interior design - excite potential buyers by helping them to discover the product and predispose them to the shopping experience.

The first role played by our retail luminaires is to establish visual hierarchies in the shop by means of lighting contrasts. They highlight points in the shop or convey a message to the visitor that the product is special.

Whether in shop windows, interior podiums, or at the head of gondolas, accent lighting, the closer to the

product the better for small products, reveals to visitors the reality of colours, shapes, and textures, thus emphasising its best features. Wall washers, as another type of accent lighting, are closely aligned with the general lighting, as they delimit where and how the space ends and mark the visual baseline for visitors.

Accent Lighting for all retail spaces



1 **Boutiques**



Luxcan C













Lumbo S

Vector

Beryl New K

Angle



Beryl

Surface K



Surface O



Downled

Luxcan Mini



Contract Pro



Versatile





Microdownlights

2 **Fashion stores:**





Luxcan C









Lumbo S



Dummies and podium areas

Shop windows



Beryl New O



Surface O

Beryl New K



Lumbo









Contract Pro

Car dealers



Versatile



lights





















Angle



Surface K



Surface O

Food shopping 4 areas















Boutiques

Fashion stores
Car dealers
Food shopping areas



Luxcan Pro* (1)



A new product for different applications. Various optics, based on lenses, provide a wide range of possibilities, from the narrow beam, indirect, to the wide beam. Available with the possibility of ordering a non-standard version.



Lumbo S

Modern spherical spotlight perfectly integrated in the space. Minimalistic steel monoblock with high quality finishes and an optical system based on highly efficient LED sources.



Luxcan C

Most advanced LED light sources and a variety of optics. Perfect as an accent lighting in places requiring distinction. Power supply placed in the adapter allows for a smaller size of the luminaire.



Luxcan Mini

Small but strong. A classic luminaire with a perfect beam of light. Its power supply remains hidden by the rail, which decreases the luminaire's size.



Vector

Versatile cylindrical spotlight with body acting as a heatsink, allowing the integration of drivers inside of it. Orientation system based on a single axis, which allows the rotation of 355° and tilting of 90°.



Pipe

Stylish downlight luminaire equipped with the newest generation LED sources and remote electronic equipment. Perfect for creating both ambient lighting as well as accenting the distinguished spaces.

71

Consult availability date



Microdownlights

Boutiques - continuation

Fashion stores
Car dealers





Beryl New O

Small, yet powerful. Luminaire perfectly aligned with a space's aesthetics, distinguished by high efficiency, and minimum usage. Excellent heat dissipation and large luminous flux for its size.





Beryl New K

A perfect union between minimalism, elegance, and simple shape. The luminaire has the ability to adjust the optics in two planes (in the vertical axis by 359° and to the left and right by 15°).



IK SDCM 2	IP 20	
-----------	----------	--

Beryl Surface K

Downlight surface-mounted luminaire unrivaled in combining quality and energy efficiency. It has the ability to adjust the optics (in the vertical axis by 359° and to the left and right by 15°).



IK	SDCM	IP	
04	2	20	

Beryl Surface O

Efficient lighting to light up spaces with hardly noticeable effect on the environment and our comfort. Small visibility gives room for great visual ease for its users.





Angle

Flexibility in carrying out all the tasks. Modern system luminaire with tilting optical orientation at any point of a semi-sphere. Made with high pureness aluminium reflector and steel strings.





Downled

Efficient downlight providing aesthetic and flexible lighting with a universal joint rotation system of 30°in two directions. High quality aluminium reflectors and latest generation LED CoB make it perfect choice for various retail spaces.





Contract Pro

Efficient downlight that includes a turning system that allows rotation of 355° and tilting of 30°. High quality primary reflectors along with the luminaire's reduced size, durability, and a perfect beamth of light provide both visual comfort and energy savings.





Versatile

Small size customisable downlights that come in different lighting sources and combinable structures that adjust to each environment. Creates minimalist general lighting systems.





Microdownlights

Minimalist luminaire with built-in rectangular format. designed to provide a dim arrangement of light with highly efficient reflectors and a transparent microprismatic PMMA diffuser with optimized geometrical texture.





Carré Blanc, Lyon. France





Lumbo

Boutiques

Fashion stores

Car dealers



Luxcan Pro* N



A new product for different applications. Various optics, based on lenses, provide a wide range of possibilities, from the narrow beam, indirect, to the wide beam. Available with the possibility of ordering a non-standard version.



Luxcan C

Most advanced LED light sources and a variety of optics. Perfect as an accent lighting in places requiring distinction. Power supply placed in the adapter allows for a smaller size of the luminaire.



Luxcan Mini

Small but strong. A classic luminaire with a perfect beam of light. Its power supply remains hidden by the rail, which decreases the luminaire's size.



Luxcan R

A cylindrical projector that seamlessly fits in any room. It combines advanced LED sources with a variety of optics perfect as an accent lighting in spaces that need a nice touch.



Lumbo

Balance and harmony. Spherical reflector designed for avoiding visual disproportion. Combines Premium White LED sources with high colour rendering index. 'Total Orientation System' allows it to rotate through 355° or tilt by 90°.



Lumbo S

Modern spherical spotlight perfectly integrated in the space. Minimalistic steel monoblock with high quality finishes and an optical system based on highly efficient LED sources.



Vector

Versatile cylindrical spotlight with body acting as a heatsink, allowing the integration of drivers inside of it. Orientation system based on a single axis, which allows the rotation of 355° and tilting of 90°.



Pipe

Stylish downlight luminaire equipped with the newest generation LED sources and remote electronic equipment. Perfect for creating both ambient lighting as well as accenting the distinguished spaces.

Consult availability date New product



Versatile

Boutiques

Fashion stores - continuation

Car dealers





Beryl New O

Small, yet powerful. Luminaire perfectly aligned with a space's aesthetics, distinguished by high efficiency, and minimum usage. Excellent heat dissipation and large luminous flux for its size.





Beryl New K

A perfect union between minimalism, elegance, and simple shape. The luminaire has the ability to adjust the optics in two planes (in the vertical axis by 359° and to the left and right by 15°).



IK	SDCM	IP	
04	2	20	
04		20	

Beryl Surface K

Downlight surface-mounted luminaire unrivaled in combining quality and energy efficiency. It has the ability to adjust the optics (in the vertical axis by 359° and to the left and right by 15°).





Beryl Surface O

Efficient lighting to light up spaces with hardly noticeable effect on the environment and our comfort. Small visibility gives room for great visual ease for its users.



IK	SDCM	IP20	
04	3	IP40	

Angle

Flexibility in carrying out all the tasks. Modern system luminaire with tilting optical orientation at any point of a semi-sphere. Made with high pureness aluminium reflector and steel strings.





Downled

Efficient downlight providing aesthetic and flexible lighting with a universal joint rotation system of 30°in two directions. High quality aluminium reflectors and latest generation LED CoB make it perfect choice for various retail spaces.





Contract Pro

Efficient downlight that includes a turning system that allows rotation of 355° and tilting of 30°. High quality primary reflectors along with the luminaire's reduced size, durability, and a perfect beam of light provide both visual comfort and energy savings.





Versatile

Small size customisable downlights that come in different lighting sources and combinable structures that adjust to each environment. Creates minimalist general lighting systems.





Microdownlights

Minimalist luminaire with built-in rectangular format. designed to provide a dim arrangement of light with highly efficient reflectors and a transparent microprismatic PMMA diffuser with optimized geometrical texture.





Sessun boutiques, Paris. France





Boutiques

Fashion stores

Car dealers



Luxcan Pro* N



A new product for different applications. Various optics, based on lenses, provide a wide range of possibilities, from the narrow beam, indirect, to the wide beam. Available with the possibility of ordering a non-standard version.



Luxcan C

Most advanced LED light sources and a variety of optics. Perfect as an accent lighting in places requiring distinction. Power supply placed in the adapter allows for a smaller size of the luminaire.



Luxcan Mini

Small but strong. A classic luminaire with a perfect beam of light. Its power supply remains hidden by the rail, which decreases the luminaire's size.



Luxcan R

A cylindrical projector that seamlessly fits in any room. It combines advanced LED sources with a variety of optics perfect as an accent lighting in spaces that need a nice touch.



Lumbo

Balance and harmony. Spherical reflector designed for avoiding visual disproportion. Combines Premium White LED sources with high colour rendering index. 'Total Orientation System' allows it to rotate through 355° or tilt by 90°.



Lumbo S

Modern spherical spotlight perfectly integrated in the space. Minimalistic steel monoblock with high quality finishes and an optical system based on highly efficient LED sources.



Vector

Versatile cylindrical spotlight with body acting as a heatsink, allowing the integration of drivers inside of it. Orientation system based on a single axis, which allows the rotation of 355° and tilting of 90°.

Consult availability date



Boutiques

Fashion stores

Car dealers - continuation





Beryl New O

Small, yet powerful. Luminaire perfectly aligned with a space's aesthetics, distinguished by high efficiency, and minimum usage. Excellent heat dissipation and large luminous flux for its size.



Beryl New K

A perfect union between minimalism, elegance, and simple shape. The luminaire has the ability to adjust the optics in two planes (in the vertical axis by 359° and to the left and right by 15°).





Beryl Surface K

Downlight surface-mounted luminaire unrivaled in combining quality and energy efficiency. It has the ability to adjust the optics (in the vertical axis by 359° and to the left and right by 15°).



Beryl Surface O

Efficient lighting to light up spaces with hardly noticeable effect on the environment and our comfort. Small visibility gives room for great visual ease for its users.



Angle

Flexibility in carrying out all the tasks. Modern system luminaire with tilting optical orientation at any point of a semi-sphere. Made with high pureness aluminium reflector and steel strings.



Silence Flagship, Barcelona. Spain (Vié II·luminació @vieluxbcn)







Boutiques
Fashion stores
Car dealers



Luxcan Pro* N



A new product for different applications. Various optics, based on lenses, provide a wide range of possibilities, from the narrow beam, indirect, to the wide beam. Available with the possibility of ordering a non-standard version.



Luxcan C

Most advanced LED light sources and a variety of optics. Perfect as an accent lighting in places requiring distinction. Power supply placed in the adapter allows for a smaller size of the luminaire.



Luxcan Mini

Small but strong. A classic luminaire with a perfect beam of light. Its power supply remains hidden by the rail, which decreases the luminaire's size.



Luxcan R

A cylindrical projector that seamlessly fits in any room. It combines advanced LED sources with a variety of optics perfect as an accent lighting in spaces that need a nice touch.



Lumbo

Balance and harmony. Spherical reflector designed for avoiding visual disproportion. Combines Premium White LED sources with high colour rendering index. 'Total Orientation System' allows it to rotate through 355° or tilt by 90°.



Lumbo S

Modern spherical spotlight perfectly integrated in the space. Minimalistic steel monoblock with high quality finishes and an optical system based on highly efficient LED sources.

Consult availability date





Crustó Boulangerie El Corte Inglés, Barcelona. Spain



Selection of luminaires

Technical information summary

More standard versions are available at www.luxiona.com Ask us for other variants different from those shown on our web in terms of light-gear-body.

X-Line

Name	Luminaire luminous flux [lm]	Efficiency [lm/W]	Power of luminaire [W]	Colour temperature [K]	Dimensions [mm]
					564 x 60 x 70
					1142 x 60 x 70
X-Line Pro	From 2161,2 to 8644,9	172,3	From 12,5 to 50,2	4000	844 x 60 x 70
					1684 x 60 x 70
					2244 x 60 x 70
					560 x 60 x 70
					1120 x 60 x 70
X-Line Pro Line	From 2161,2 to 8644,9	172,3	From 12,5 to 50,2	4000	840 x 60 x 70
					1680 x 60 x 70
					2240 x 60 x 70
					800 x 34 x 68
V Line Cliebt Lew HCD L Deven	From 846,3 to 3622,4	Up to 124,3	From 8 to 31,4	3000	1200 x 34 x 68
X-Line Slight Low UGR L-Down	F10111 040,3 to 3022,4	Op to 124,3	F10111 6 to 51,4	4000	1600 x 34 x 68
					2000 x 34 x 68
		Up to 159,1	From 8,6 to 51,1		572 x 34 x 68
V. Lina Clicht I. Dawn				3000	1134 x 34 x 68
X-Line Slight L-Down	From 1059,8 to 7808			4000	1693 x 34 x 68
					2256 x 34 x 68
		H= 4= 455.0	From 12,9 to 95,8	3000	572 x 34 x 68
X-Line Slight Up&Down	From 1588,7 to 14151				1134 x 34 x 68
A-Line Slight Op&Down	F10111 1300,7 to 14131	Up to 155,2	F10111 12,9 to 95,6	4000	1693 x 34 x 68
					2256 x 34 x 68
					800 x 34 x 68
V Line Clickt Confeed Law LCD	From 846,3 to 3622,4	Up to 124,3	From 8 to 31,4	3000	1200 x 34 x 68
X-Line Slight Surface Low UGR	F10111 646,3 to 3622,4	Up to 124,3	From 6 to 31,4	4000	1600 x 34 x 68
					2000 x 34 x 68
					572 x 34 x 68
V. Lina Climbt Curfora			From 0 6 to 511	3000	1134 x 34 x 68
X-Line Slight Surface	From 1059,8 to 7808	Up to 159,1	From 8,6 to 51,1	4000	1693 x 34 x 68
					2256 x 34 x 68

Artshape

Name	Luminaire luminous flux [lm]	Efficiency [lm/W]	Power of luminaire [W]	Colour temperature [K]	Dimensions [mm]
Artshape Round Small Edge			From 25 to 76	3000	Ø650 x 85
Artshape Round Medium Edge	F==== 1400 t= 11000	0	From 35 to 106	4000 TW	Ø900 x 85
Artshape Round Large Edge	From 1492 to 11220	Consult us	From 50 to 140		Ø1200 x 85
Artshape X			31 & 62		726 x 1000 x 80

Parallel

Name	Luminaire luminous flux [lm]	Efficiency [lm/W]	Power of luminaire [W]	Colour temperature [K]	Dimensions [mm]
					1142x 70 x 50
Parallel	From 3683,3 to 11608,7	Up to 160,9	Jp to 160,9 From 26,5 to 76,6	4000	1710x 70 x 50
					2270x 70 x 50

Universal Line

Name	Luminaire luminous flux [lm]	Efficiency [lm/W]	Power of luminaire [W]	Colour temperature [K]	Dimensions [mm]
Universal Line	From 3434 to 13838	Up to 153,5	From 24,7 to 106	4000	1159 x 60 x 75 2288 x 60 x 75

Europanel

Name	Luminaire luminous flux [lm]	Efficiency [lm/W]	Power of luminaire [W]	Colour temperature [K]	Dimensions [mm]
Europanel	From 2329 to 7020	Up to 131,7	From 21 to 77	3000	596 x 596 x 11
				4000	1196 x 296 x 11

Snake

Name	Luminaire luminous flux [lm]	Efficiency [lm/W]	Power of luminaire [W]	Colour temperature [K]	Dimensions [mm]
Snake V	From 1683 to 6877	Up to 140,1	From 14,4 to 49,1	3000	590/590 x 63 x 74
				4000	1150/1150 x 63 x 74

T-Tris Box

Name	Luminaire luminous flux [lm]	Efficiency [lm/W]	Power of luminaire [W]	Colour temperature [K]	Dimensions [mm]
			42,1 From 21 to 82		64 x 578 x 59
		Up to 142,1		4000	64 x 864 x 59
	From 2430 to 11656				64 x 1150 x 59
T-Tris Box					127 x 578 x 59
					127 x 864 x 59
					127 x 1150 x 59

T-Tris Line

Name	Luminaire luminous flux [lm]	Efficiency [lm/W]	Power of luminaire [W]	Colour temperature [K]	Dimensions [mm]
T-Tris Line	From 1258 to 3222	Up to 82,6	From 17 to 43	3000 4000	36 x 845 x 63 36 x 1125 x 63 36 x 1405 x 63 36 x 1685 x 63

T-Tris L

Name	Luminaire luminous flux [lm]	Efficiency [lm/W]	Power of luminaire [W]	Colour temperature [K]	Dimensions [mm]
T Trip I	From 1930 to 3497	Un to 110 F	From 10 to 25	3000	88 x 275 x 171
T-Tris L	From 1930 to 3497	Up to 110,5	From 19 to 35	4000	00 X 2/3 X 1/1

Luxcan

Name	Luminaire luminous flux [lm]	Efficiency [lm/W]	Power of luminaire [W]	Colour temperature [K]	Dimensions [mm]
Luxcan C 15° CRI>80					
Luxcan C 15° CRI>90			12,8		
Luxcan C 40° CRI>80	From 1430 to 3602	Un to 140 0	1	3000	Ø85 x 205
Luxcan C 40° CRI>90	From 1430 to 3602	Up to 140,9	18,8	4000	003 X 203
Luxcan C 60° CRI>80			26,4		
Luxcan C 60° CRI>90					
Luxcan R 13°					
Luxcan R 36°	From 1611 to 4241	Up to 129,2	From 12,8 to 33,1	4000	Ø108 x 210
Luxcan R 60°					
				2700	
Luxcan Mini	From 1114 to 1328	Up to 88,5	15	3000	Ø60 x 100
				4000	

Lumbo

Name	Luminaire luminous flux [lm]	Efficiency [lm/W]	Power of luminaire [W]	Colour temperature [K]	Dimensions [mm]
Lumbo	From 1557 to 3248	Up to 127	From 12,8 to 26,4	4000	Ø120 x 148
Lumbo S	From 851 to 1219	Up to 87	From 10,7 to 15,1	3000	Ø80 x 105
				4000	

Beryl New

Name	Luminaire luminous flux [lm]	Efficiency [lm/W]	Power of luminaire [W]	Colour temperature [K]	Dimensions [mm]
Beryl New LED O-1			9,8 & 12,8	3000	Ø100 x 75
Beryl New LED O-2	From 852 to 4982	Up to 129,6	From 16 to 25,5	4000	Ø165 x 100
Beryl New LED O-3			From 18,4 to 39,3	TW	Ø195 x 110

Pipe

Name	Luminaire luminous flux [lm]	Efficiency [lm/W]	Power of luminaire [W]	Colour temperature [K]	Dimensions [mm]
Pipe		Up to 105,7		3000	Ø60 x 137
	From 710 to 3464		From 9 to 36		Ø108 x 174
				4000	Ø140 x 219

Angle

Name	Luminaire luminous flux [lm]	Efficiency [lm/W]	Power of luminaire [W]	Colour temperature [K]	Dimensions [mm]
Angle	From 1945 to 3447	Up to 141,6	From 18,4 to 28	3000 4000	Ø151 x 125

Versatile

Name	Luminaire luminous flux [lm]	Efficiency [lm/W]	Power of luminaire [W]	Colour temperature [K]	Dimensions [mm]
Versatile 36°	From 834 to 1719	Consult us	9 13 18	3000 4000	H=61,2 H=76,51 H=85,5

Focus

Name	Luminaire luminous flux [lm]	Efficiency [lm/W]	Power of luminaire [W]	Colour temperature [K]	Dimensions [mm]
				2700	
Focus	From 318 to 968	Up to 83,4	From 4,5 to 11,6	3000	Ø55 x 98
				4000	

Downled

Name	Luminaire luminous flux [lm]	Efficiency [lm/W]	Power of luminaire [W]	Colour temperature [K]	Dimensions [mm]
Downled	From 420 to 490	Up to 69	From 7 to 7,5	3000	Ø80,5 x 66
				4000	Ø90 x 64

Vector

Name	Luminaire luminous flux [lm]	Efficiency [lm/W]	Power of luminaire [W]	Colour temperature [K]	Dimensions [mm]
Vector	From 858 to 2704	Up to 96,6	From 10 to 00	3000	Ø140 x 157
			From 13 to 28	4000	

Contract Pro

Name	Luminaire luminous flux [lm]	Efficiency [lm/W]	Power of luminaire [W]	Colour temperature [K]	Dimensions [mm]
Contract Pro	From 427 to 2698	Up to 79,4	From 8,2 to 34	3000 4000	Ø85 x 108 Ø115 x 127 Ø142 x 167 85 x 85 x 108 115 x 115 x 127 142 x 142 x 167 Ø65 x 78 Ø105 x 133 65 x 65 x 78 105 x 105 x 133

Microdownlights

Name	Luminaire luminous flux [lm]	Efficiency [lm/W]	Power of luminaire [W]	Colour temperature [K]	Dimensions [mm]
Microdownlights	From 136 to 2495	Up to 71,4	From 4 to 36	2700 3000	45 x 45 x 50 45 x 75 x 50 45 x 145 x 50 45 x 280 x 50 45 x 410 x 50

LUXIONA worldwide



Commercial offices:

Spain, Poland, France, Italy, Germany

Logistic Centre:

Spain, China

Production:

Poland / Spain (emergency)



LUXIONA

LUXIONA Headquarters

C/ Tuset, 20 08006, Barcelona Spain +34 938 466 909 info@luxiona.com

Spain

C/ Tuset, 20 08006, Barcelona Spain +34 938 466 909 info@luxiona.com

Export

Export Department +48 505 695 638 customer.care@luxiona.com

Poland

ul. Sochaczewska 110 Macierzysz 05-850 Ozarow Mazowiecki Poland +48 22 721 72 72 info.poland@luxiona.com

Germany

Westhafenstraße 1 13353 Berlin, Germany +49 3040 535 600 info@luxiona.de

France

7 Rue Colonel Chambonnet 69500 Bron France +33 472 146 666 info.france@luxiona.com

Italy

Via Luigi Cadamosto 4 26900 Lodi (LO) Italy +39 0 298 274 010 info.italy@luxiona.com

Marketing

marketing@luxiona.com

Purchasing

globalpurchasing@luxiona.com

luxiona.com

support@luxiona.com

- b Linkedin.com/company/luxiona
- Facebook.com/luxionagroup
- Instagram.com/luxionagroup
- YouTube: Luxiona Group

